Hudson Reed

Tec - Roman Tub Faucet with Hand Shower

Installation Guide

Contents

Safety Information Page - 2

Installation Page - 2

Warranty Information Page - 5

Recycling & Disposal Page - 5

Please read carefully...

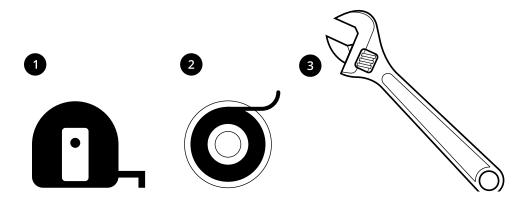
- Check the product for defects before installing.
- We recommend installation is done by a qualified plumber or installer.
 - This product is designed for indoor use with water only.

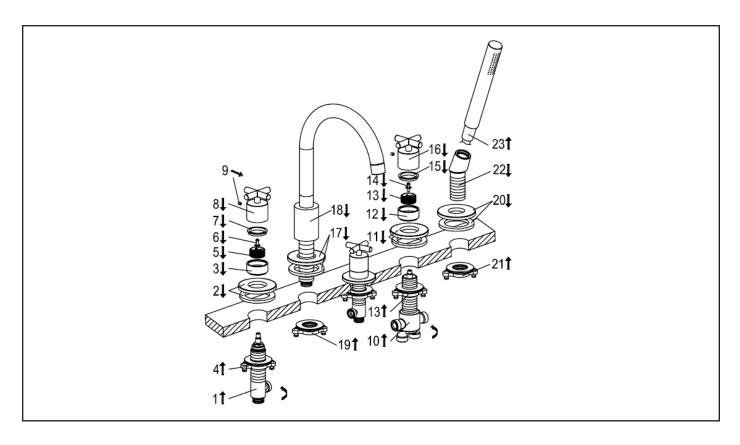
Installation

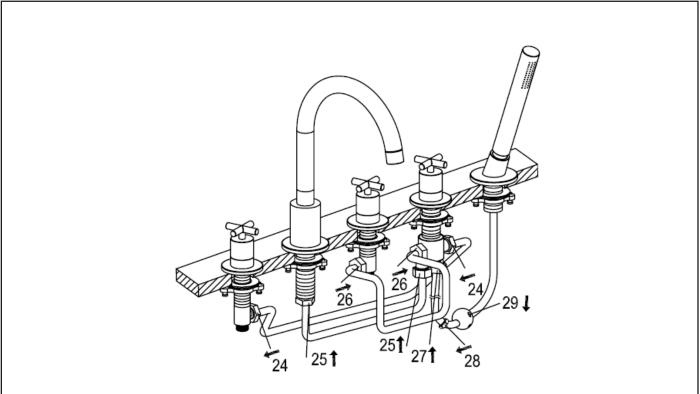
/

Tools required for installing:

- 1. Tape measure.
- 2. Thread tape seal.
- 3. Adjustable Wrench.







- To find the specific warranty for your product please refer to the website.
- The warranty starts from the date of purchase.
- The warranty covers you against issues caused as a result of manufacturing related issues, it does not apply to issues that are found to be a result of poor installation.
- Labor costs for installation of the product are not covered under this warranty.

Aftercare

Clean any marks with a soft dry cloth, for stubborn stains please clean with mild soapy water and buff out with a soft cloth.

DO NOT use abrasive or acidic cleaners, if you are unsure, please contact us first.

Recycling & Disposal

Please recycle / dispose of this product in accordance with your local guidelines.

Contact Us

HUDSON REED

Unit 1&2

Burnley

BB11 5UB

United Kingdom

TEL:

1-887-778-8460

4